

Membership Renewal Guide 2023-2024

In order to renew your membership

- 1. Retrieve your AS number as shown in Step 1-4.
- 2. Select your membership category located on the Fees Form.
- 3. Select any other optional membership add ons located on the Fees Form.
- 4. Complete your renewal, and a renewal for every family member over 8 years (Step 5-10).
- 5. Please provide your mailing address in the address field.

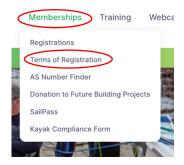
To access your AS number, follow Step 1-4

Step 1

Go to the Somers Yacht Club website www.Somersyachtclub.com.au

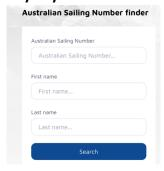
Step 2

Click on the Membership Tab on the home page

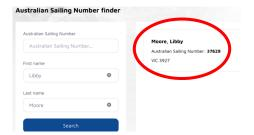


Step 3

Key in your First name and Last name and click on search



Step 4 Your AS number will be displayed. Record it.



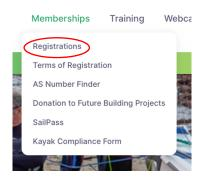
Please direct membership enquiries to Libby Moore membership@somersyachtclub.com.au

Phone: 0413860371

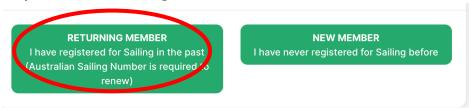


Membership Renewal Guide 2023-2024

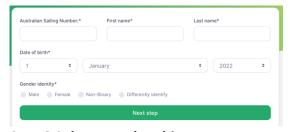
Step 5 Complete membership. Click on Registrations



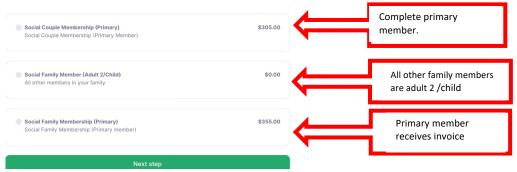
Step 6 Click on Returning member



Step 7 Begin to complete the online renewal

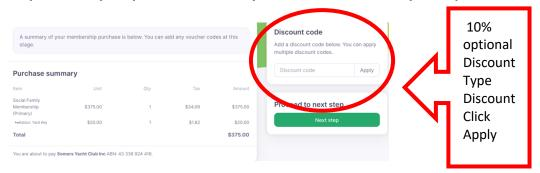


Step 8 Select Membership category



Step 9 Select add ons required

Step 10 View your purchase summary and select Discount if you require



You can elect to pay immediately or at a later date. A surcharge applies to credit card payments. Each person in your membership must be renewed by this process.

Please direct membership enquiries to Libby Moore membership@somersyachtclub.com.au

Phone: 0413860371